



Introduction:

This pack includes yes/no and wh– questions about a variety of different topics. This can be used for children who have difficulty answering any type of questions!

Instructions:

Pull out a page and show the picture to the child. Ask the child questions about the picture (all questions are listed right next to the picture) based on the difficulty level that the child is ready for. For example, younger children may only be able to answer yes/no and "what" questions whereas an older child who has been working on answering questions for a while may be able to answer all of the questions.

Alternatively, you can also use this pack to just work on a single question form. For example, you can go through and ask the child all of the "when" questions or all of the "where" questions only to help that child practice that question type.

Use the "wh-" question key at the bottom of each page to help the child remember the meanings of the different "wh-" words.

More Information:

For more information about teaching a child to answer questions, follow the link:

https://www.speechandlanguagekids.com/questions-resource-page/



Instructions: Show the child the first picture and ask him the first question for that picture. If he gets it wrong, help him with the correct answer. If he gets it right, go on to the second question. Keep asking the child questions about each picture until the child misses one. Then, help him with the correct answer and then move on to the next set of questions.



Yes/no: Is the cow flying?

What do cows eat?

Where does a cow live?

Who feeds the cows?

Why do you drink milk?

How do you drink milk?

How many cows are in this picture?

When does a cow sleep?



Yes/no: Is someone riding the horse?

What does the horse wear so someone can ride him?

Where does a horse run?

Who rides horses?

Why does the horse eat?

How does the horse's hair feel?

How many ears does a horse have?

When does the horse go inside the barn?



Yes/no: Is the duck swimming?

What other animals can swim?

Where does the duck swim?

Who watches over her baby ducks?

Why do you like to swim?

How do you swim?

How many feet does a duck have?

When do you go swimming?



Yes/no: Do you have a dog?

What does a dog like to play with?

Where does a dog sleep?

Who do you know that has a dog?

Why would a dog take a bath?

How does a dog get clean?

How many noses does the dog have?

When does a dog sleep?



What = Thing



Who = Person



How many = Quantity (1, 2, 3)

Why = Reason/Because

When = Time



Instructions: Show the child the first picture and ask him the first question for that picture. If he gets it wrong, help him with the correct answer. If he gets it right, go on to the second question. Keep asking the child questions about each picture until the child misses one. Then, help him with the correct answer and then move on to the next set of questions.



Yes/no: Do you like tigers?

What does a tiger have all over his body?

Where does a tiger live?

Who takes care of the animals at the zoo?

Why do you like tigers (or not like tigers)?

How does a tiger sneak up on its prey?

How many tigers are in the picture?

When do tigers play?



Yes/no: Is the bear green?

What is the brown soft stuff all over the bear's body called?

Where do bears live?

Who do you know that has a stuffed animal bear?

Why is the bear sleeping?

How does a bear move?

How many eyes does a bear have?

When do bears eat?



Yes/no: Is the monkey sleeping?

What is the monkey hanging from?

Where do you think he is going?

Who says "ooh ooh ahh ahh!"?

Why is he hanging from the tree?

How is the monkey holding on to the tree?

How many monkeys are in this picture?

When do you see monkeys?



Yes/no: Is the elephant big?

What are the white things next to the elephant's nose?

Where is the elephant's nose?

Who does the mama elephant protect and care for?

Why is the elephant walking?

How does an elephant sound?

How many tails does an elephant have?

When does the elephant take a bath?

Questions Key:



Who = Person



How many = Quantity (1, 2, 3)

Why = Reason/Because

When = Time



Where = Place



Instructions: Show the child the first picture and ask him the first question for that picture. If he gets it wrong, help him with the correct answer. If he gets it right, go on to the second question. Keep asking the child questions about each picture until the child misses one. Then, help him with the correct answer and then move on to the next set of questions.



Yes/no: Are you wearing a shirt?

What can you wear over a shirt?

Where do you keep your shirts?

Who else is wearing a shirt?

Why do you wear a shirt?

How do shirts feel?

How many shirts are in the room where you are?

When do you wear shirts with long-sleeves?



Yes/no: Is this hat green?

What body part do you put your hat on?

Where do you wear a hat?

Who wears hats?

Why do you wear a hat?

How do you put on your hat?

How many hats do you have at home?

When do you wear a hat?



Yes/no: Do you wear shoes outside?

What is the bottom of the shoe called?

Where do you keep your shoes when you're not wearing them?

Who is wearing shoes right now?

Why do you wear shoes?

How do your shoes stay on your feet?

How many shoes are in this picture?

When do you wear shoes?



Yes/no: Are you wearing gloves right now?

What are the white things on these gloves?

Where do you wear gloves?

Who helps you put on your gloves if you are having trouble?

Why do you wear gloves?

How do gloves make your hands feel?

How many gloves come in a pair?

When do you wear gloves?

Questions Key:



Who = Person



How many = Quantity (1, 2, 3)

Why = Reason/Because

When = Time



Where = Place How = Quality or Process

Instructions: Show the child the first picture and ask him the first question for that picture. If he gets it wrong, help him with the correct answer. If he gets it right, go on to the second question. Keep asking the child questions about each picture until the child misses one. Then, help him with the correct answer and then move on to the next set of questions.



Yes/no: Do cookies taste sweet?

What else tastes sweet?

Where do you bake cookies?

Who helps you make cookies?

Why do you like cookies?

How do you make cookies?

How many cookies are in this picture?

When do you eat cookies?



Yes/no: Do you like pizza?

What toppings do you like on your pizza?

Where do you put pizza to make it hot?

Who delivers the pizza?

Why do you like (or not like) pizza?

How does pizza feel when you touch it?

How many slices of pizza can you eat at one meal?

When do you eat pizza?



What do you like to put on your crackers?

Where do you eat crackers?


Who likes crackers?

Why do you eat crackers?

How do crackers taste?

How many crackers are in this picture?

When do you eat crackers?



Yes/no: Are oranges juicy?

What do you peel off of an orange before you eat it?

Where do oranges grow?

Who pours your orange juice?

Why do you eat oranges?

How do you peel an orange?

How many oranges have you eaten today?

When do you eat oranges?

Questions Key:

What = Thing

Where = Place

Who = Person



How many = Quantity (1, 2, 3)

Why = Reason/Because

How = Quality or Process

When = Time



Instructions: Show the child the first picture and ask him the first question for that picture. If he gets it wrong, help him with the correct answer. If he gets it right, go on to the second question. Keep asking the child questions about each picture until the child misses one. Then, help him with the correct answer and then move on to the next set of questions.



Yes/no: Are you sitting at a table right now?

What do you do with a table?

Where is there a table in your house?

Who sits at the table with you?

Why do you sit at a table?

How does a table feel?

How many legs does a table usually have?

When do you sit at the table?



Yes/no: Do you eat chairs?

What do you do with a chair?

Where do you sit in a chair?

Who is sitting in a chair right now?

Why do you sit in a chair instead of on the floor?

How do you sit in a chair?

How many chairs are in the room?

When do you sit in a chair?



Yes/no: Are you tired?

What do you do with a bed?

Where is your bed?

Who sleeps in the same room as you?

Why do you sleep?

How do you stay warm in bed?

How many pillows are on your bed?

When do you go to bed?



Yes/no: Is there a couch at your house?

What else might you find on a couch?

Where would you buy a couch?

Who sits on a couch?

Why do you sit on a couch?

How does a couch feel?

How many couches are in your house?

When do you sit on the couch?

Questions Key:



Who = Person



How many = Quantity (1, 2, 3)

Why = Reason/Because

When = Time



Where = Place How = Quality or Process

Instructions: Show the child the first picture and ask him the first question for that picture. If he gets it wrong, help him with the correct answer. If he gets it right, go on to the second question. Keep asking the child questions about each picture until the child misses one. Then, help him with the correct answer and then move on to the next set of questions.



Yes/no: Do you use a toilet?

What is in a toilet? Where is the toilet? Who uses a toilet?

Why do you flush the toilet?

How do you flush the toilet?

How many toilets are in your house?

When do you use a toilet?



Yes/no: Is there water in the bathtub?

What do you play with in a bathtub?

Where do you take a bath?

Who takes a shower?

Why do you take a shower or bath?

How do you wash your hair?

How many baths/showers do you take every week?

When do you take a bath?



Yes/no: Is there water in the sink?

What do you wash in a sink?

Where is a there sink in your house?

Who uses a sink?

Why do you wash your hands?

How do you wash your hands?

How many times have you washed your hands today?

When do you use a sink?



Yes/no: Is your toothbrush in the bathroom?

What do you put on your toothbrush to brush your teeth?

Where do you brush your teeth?

Who do you go see to fill cavities and check your teeth?

Why do you brush your teeth?

How do you brush your teeth?

How many times do you brush your teeth every day?

When do you brush your teeth?

Questions Key:



Who = Person



How many = Quantity (1, 2, 3)



Why = Reason/Because

When = Time



Instructions: Show the child the first picture and ask him the first question for that picture. If he gets it wrong, help him with the correct answer. If he gets it right, go on to the second question. Keep asking the child questions about each picture until the child misses one. Then, help him with the correct answer and then move on to the next set of questions.



Yes/no: Can you ride a bike?

What do you wear when you ride a bike?

Where do you go on your bike?

Who do you go on bike rides with?

Why does a bike have handlebars?

How do you make a bike go?

How many wheels does this bike have?

When do you ride your bike?



Yes/no: Does your (mom or dad) have a car?

What do you sit on in the car?

Where do cars drive?

Who drives a car?

Why do you wear a seat belt in a car?

How is a car different from a plane?

How many wheels does a car have?

When does a car stop?



Yes/no: Have you seen a tractor?

What animals live on a farm with a tractor?

Where does a tractor belong?

Who drives the tractor?

Why does the tractor have such big wheels?

How does the tractor go?

How many tractors are in this picture?

When does a farmer harvest the crops?



Yes/no: Do you ride a school bus?

What makes the school bus go?

Where does the school bus take the children?

Who drives the school bus?

Why do you like to ride the school bus?

How do you get on and off the school bus?

How many doors does a school bus have?

When do you get on a school bus?

Questions Key:



Who = Person



How many = Quantity (1, 2, 3)

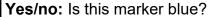
Why = Reason/Because

When = Time



Instructions: Show the child the first picture and ask him the first question for that picture. If he gets it wrong, help him with the correct answer. If he gets it right, go on to the second question.

Keep asking the child questions about each picture until the child misses one. Then, help him with the correct answer and then move on to the



What is something green you draw with a marker?

Where do you put markers when you're through with them?

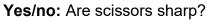
Who uses markers?

Why do you use markers?

How do you open a marker?

How many markers are in this picture?

When do you use markers?



What do you cut with scissors?

Where do you put scissors when you're done?

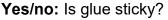
Who uses scissors?

Why shouldn't you run with scissors in your hand?

How do you cut paper?

How many scissors do you own?

When do you use scissors?



What do you put glue on?

Where can you find glue?

Who buys new glue when it's empty?

Why do you need glue?

How does glue feel after it dries?

How much glue do you put on the paper?

When do you use glue?

Yes/no: Are all of these paints the same color?

What do you need to paint a picture?

Where do you like to paint?

Who do you like to paint with?

Why do you like to paint?

How do you paint a picture?

How many different colors of paint do you see?

When do you paint pictures?

Questions Key:

Who = Person



How many = Quantity (1, 2, 3)

What = Thing



Why = Reason/Because

When = Time



Where = Place



Instructions: Show the child the first picture and ask him the first question for that picture. If he gets it wrong, help him with the correct answer. If he gets it right, go on to the second question. Keep asking the child questions about each picture until the child misses one. Then, help him with the correct answer and then move on to the next set of questions.



Yes/no: Is this ball shaped like a square?

What shape is this ball?

Where do you play ball?

Who do you like to play ball with?

Why do you like to play ball?

How do you throw a ball?

How many balls do you need to play basketball?

When do you like to play ball?



Yes/no: Is this puzzle finished?

What animals are on this puzzle?

Where do these animals live?

Who do you like to do puzzles with?

Why do the puzzle pieces have to go in exactly the right spots?

How do you put together a puzzle?

How many puzzle pieces are left to put in this puzzle?

When do you do puzzles?



Yes/no: Can you ride in a wagon?

What can you put in a wagon?

Where can you pull a wagon?

Who can you pull in a wagon?

Why do you use a wagon?

How do you make a wagon go?

How many wheels does this wagon have?

When do you use a wagon?



Yes/no Do bubbles pop?

What do you use to pop a bubble?

Where do bubbles go when you blow them?

Who blows bubbles with you?

Why do bubbles pop?

How do you make bubbles?

How many bubbles are in this picture?

When do you blow bubbles?

Questions Key:



Who = Person



How many = Quantity (1, 2, 3)

Why = Reason/Because

When = Time



Where = Place How = Quality or Process